Fold back the paper along the dotted line. Use the blanks to write each word as it is read aloud. When you finish the test, unfold the paper. Use the list at the right to correct any spelling mistakes.

High-Frequency

Words

	_
ı	 I. her
•	 2 hird
3.	
4. <u> </u>	 _ 4. fern
5. _	 5. dirt
6.	 /
7.	 7 alimah



8. through

bird work

fur climb fern through

Write the spelling words that have 3 letters.

l. _____

2

Write the spelling words that have 4 letters.

3. _____

4. <u>_____</u>

6. _____

Write the spelling word that has 5 letters.

7. _____

Write the spelling word that has 7 letters.

.____

8. _____

Name _

her	bird
dirt	work

fur climb

fern through

Add the word parts together to make a spelling word. Write the spelling word on the line.

Is the underlined word spelled correctly? Use a pencil to fill in the circle in front of Yes or No. If the word is spelled wrong, write the word correctly.

1. There is a rainbow over the barn.



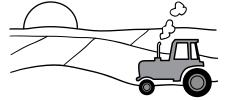




2. The farm wirk is done.

Correct? O Yes

 \bigcirc No



3. Stars shine throuh the trees.

Correct?

 \bigcirc Yes \bigcirc No

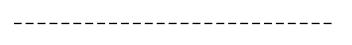




4. The <u>bird</u> flies at night.

Correct? O Yes

 \bigcirc No





5. A <u>furn</u> needs sun to grow.

Correct?

○ Yes

 \bigcirc No

 	-	 _	 	-	_	_	-	_	_	_	-	 	 _	_	-	 -



bird her work barn

fur arm fern climb

dirt through

A. Change one letter to write the spelling word correctly. Write the spelling word on the line.

I. hir

2. fer

3. werk

4. durt

5. firn

6. burd

B. Circle the word that is spelled correctly. Write it on the line.

7. arrm

arme

arm

8. through throung

thrugh

Fold back the paper along the dotted line. Use		I. born
the blanks to write each word as it is read	2.	2. corn
aloud. When you finish the test, unfold the	3.	3. core
paper. Use the list at the right	4	4. more
to correct any spelling mistakes.	5.	5. roar
	6.	6. soar
High-Frequency Words	7.	7. learn
	8	8. sure



Write the word that ends with earn.

A. Read the words in the box. Say each word. Then complete each word to make a spelling word.

horn	corn	coro	moro
born	corn	core	more
roar	soar	learn	sure

I. m____e

5. b _____ r

2. c _____e

6. r _____ r

3. s _____ e

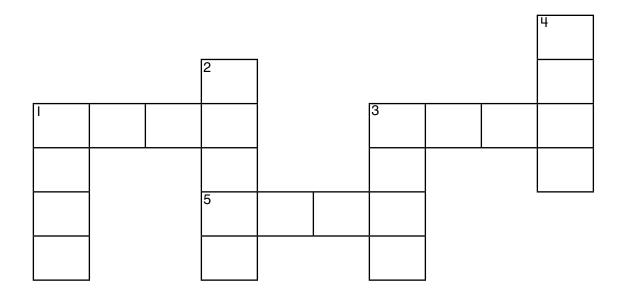
7. c _____ n

4. s _____ r

- **8.** _____ earn
- B. Write your own sentence. Use one or two words from the box. Check that your sentence begins with a capital letter.

born corn core more roar soar her dirt learn sure

Read the clue. Write the spelling word in the puzzle. Put one letter in each box.



ACROSS

- I. This is the center of something.
- 3. A plane can do this.
- 5. A tiger can do this.

DOWN

- I. You can eat this.
- 2. You do this in school.
- **3.** When you know something, you feel this way.
- **4.** If it is not less, it might be this.

born soar

corn her core dirt

more learn roar sure

Look at each set of words. One word in each set is spelled correctly. Use a pencil to fill in the circle in front of that word.

- I. Odert
 - O durt
 - dirt
- **3.** hir
 - her
 - hur
- **5.** \bigcirc cor
 - core
 - cour
- **7.** ruar
 - \bigcirc roar
 - roer

- **2.** O sure
 - shur
 - sur
- 4. O soer
 - \bigcirc soor
 - \bigcirc soar
- **6.** more
 - moor
 - \bigcirc mor
- 8. Oboarn
 - born
 - boern

Fold back the paper along the dotted line. Use the blanks to write each word as it is read aloud. When you finish the test, unfold the paper. Use the list at the right to correct any spelling mistakes.

High-Frequency

Words

	-
	 Loovy
2	 2 town
	 i _
	 4. how
_	 5. out
	 1
-	



8. early

town mouth

mouse nothing

how early

Add the word parts together to make a spelling word. Write the spelling word on the line.

- I. ou + t =
- **2.** tow + n =
- **3.** mou + th =
- **4.** ear + ly =
- **5.** h + ow =
- **6.** mou + se =
- **7.** c + ow =
- 8. noth + ing =

COW	town	mouse	how
out	mouth	nothing	early

Look at the spelling words in the box. Write the spelling words that match each spelling pattern.

	ow	. <u></u>	ou
I. <u> </u>		4. <u></u>	
2		_	
_		_	
Write t	he spelling wo	d that ends w	rith <u>ly</u> .
7.			
Write t	he spelling wo	d that ends w	rith <u>ing</u> .
 8			

how nothing out early

A. Write a spelling word for the clue.

I. Cats like to chase this small animal. _____

.____

2. This farm animal grazes on grass.

3. A lion can make this sound.

B. Write a spelling word to complete the sentence.

4. The chick hatched _____ of an egg.

5. It opened its _____ and peeped.

_____.

6. _____ can it be so loud?

COW	town	mouse	how	out
mouth	born	roar	nothing	early

A. Change one letter in each word below to make a spelling word. Write the spelling word on the line.

I. down	2. so	ar	
3. horn	4. ou	r	
5. south	6. ho	use	

B. Look at the words you wrote above. Circle the words that have the /ou/ sound as in how.

C. Write these spelling words in ABC order.

COW	how	roar	nothing	early	fown	

Fold back the paper along the dotted line.	l.	I. spoil
Use the blanks to write each word as it is	2.	2. coin
read aloud. When you finish the test, unfold	3.	 3. join
the paper. Use the list at the	4.	4. joy
right to correct any spelling mistakes.	5.	5. toy
	6.	6. boy
High-Frequency Words		 7. build
	8.	 8. fall



Write the spelling words that have 4 letters.

4.

Write the spelling words that have 5 letters.

7.

A. Read the words in the box. Say each word. Then complete each word below to make a spelling word.

spoil coin join joy toy boy build fall

i n

2. bui ______

3. c _____n

4. †_____

5. sp_____l

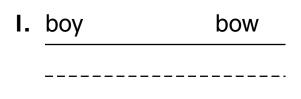
6. f _____ ||

7. j _____

8. b _____

B. Write your own sentence. Use one or two words from the box. Check that your capital and lowercase letters are clear.

9. _____





2.	moss	mouse



3.	coal	coin



4.	fall	fowl	



B. Write the word that is spelled correctly to complete the sentence.

bilde	build

5. They will _____ a new house.

spoil	coin
boy	town

A. Mark an \underline{X} on the line next to the word that is spelled correctly.

۱.	coen	

B. In each row put an \underline{X} on the word that does not belong. Then write the spelling word.

5. head	spoil	broil
6. house	rope	mouse
7. late	fall	small
